
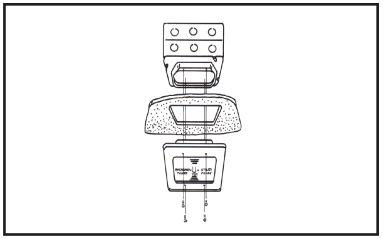


LUT-ALCR

Emergency Power Control For 4-Switched Loads





APPLICATION

In the past, emergency lights were kept on 24 hours a day to meet life safety codes. Now, you can use a UL 924 listed Emergency Power Control, Model LUT-ALCR, to convert normal light fixtures into approved emergency lights. The LUT-ALCR saves energy and money while ensuring compliance with both life safety and energy codes.

During normal operation, the same room switch, occupancy sensor, relay panel, or lighting control switches normal and emergency fixtures on and off simultaneously.

During a utility power interruption, the LUT-ALCR automatically bypasses the normal lighting controls, turning the emergency lights ON, regardless of switch position.

The LUT-ALCR is ceiling or wall mounted in a junction box with a double gang plaster ring and is usually located in the area where the emergency fixtures are installed.

FEATURES

- Unique, Patented Automatic Diagnostics
- ° When the room switch is turned off, the LUT-ALCR will run a 2.5 self-test routine, verifying that the emergency power source was available and that the LUT-ALCR, ballast, and lamp(s) are all functioning correctly. This feature eliminates the need for time-consuming and costly manual monthly testing and is approved for this purpose. This also allows the unit to be installed in remote remote or inaccessible locations.because the unit does not rely on access to its manual test switch.
- Fire Alarm, Remote Test & 0-10V Dimming Option
- Utility & Emergency Power Indicator LED's
- Slim, attractive flush mount profile allows easy access to manual test switch and LED's.

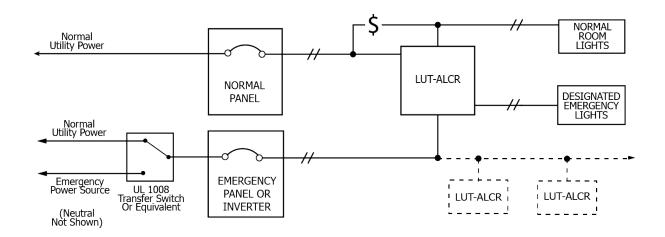




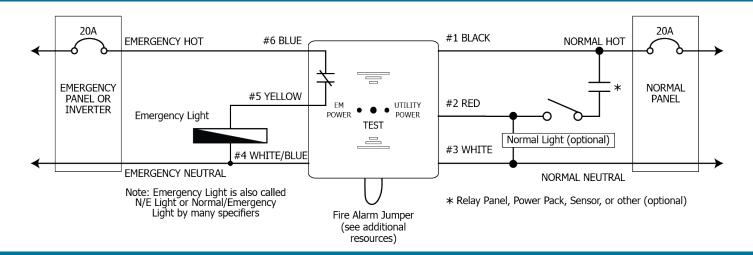




SINGLE LINE DRAWING



WIRING DIAGRAM



SPECIFICATIONS

ELECTRICAL RATINGS	MODEL NUMBER	LUT-ALCR
	SENSING VOLTAGE	120-240/277V
	LOAD VOLTAGE	120V - 277V (20A)
	BALLAST/DRIVER LOAD	20A (120-277V)
	INCANDESCENT LOAD	1200W (120V) / 1500W (277V)
	WARRANTY	5 Year Limited Warranty

	MOUNTING	4-11/16" Junction Box w/ Double Gang Plaster Ring	
	RATING	UL94V-0A	
	MECHANICAL	SHIPPING WEIGHT/COLOR	12 oz. / White
		TEMPERATURE	0°C - 60°C (32°F - 140°F)
		FLUSH MOUNTED SIZE	5" x 5" x 0.2"
		BODY SIZE	3.5" x 2.75" x 1.5"

