EPC-A-1

20A Emergency Power Control (Junction Box/Fixture Mount)

Project:

Model No.:

Comments:



APPLICATION

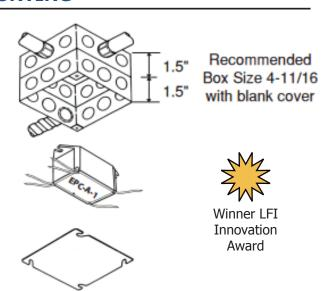
In the past, emergency lights were kept on 24 hours a day to meet life safety codes. Now, you can use a UL 924 listed Emergency Power Control, Model EPC-A-1, to convert regular light fixtures into approved emergency lights. The EPC-A-1 saves energy and money while ensuring compliance with both life safety and energy codes.

During normal operation, the same room switch, occupancy sensor, relay panel, or lighting control switches regular and emergency fixtures on and off simultaneously.

During a utility power interruption, the EPC-A-1 automatically bypasses the regular lighting controls, turning the emergency lights ON, regardless of switch position.

The EPC-A-1 is ceiling or wall mounted in a junction box with a single gang plaster ring and is usually located in the area where the emergency fixtures are installed.

MOUNTING



FEATURES

Patented Automatic Diagnostic Feature

The unique feature of the EPC-A-1 is the ability to place the unit above the accessible ceiling tile because the unit does not require an accessible test switch. Instead, when the room switch is turned off, the emergency luminaires stay on for 2.5 seconds and indicate that an emergency power source was available and that the EPC-A-1, ballast, and lamp(s) are all functioning correctly. This feature replaces a test switch and is approved for this purpose.

Power indicator LED for utility power (green)



LED COMPATIBILE

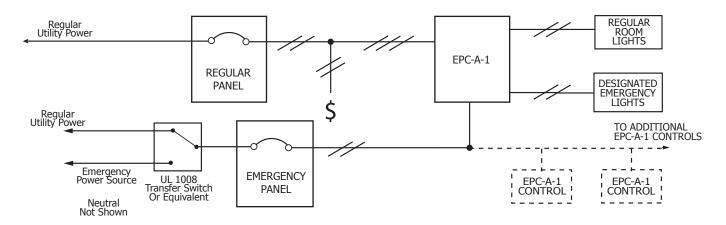




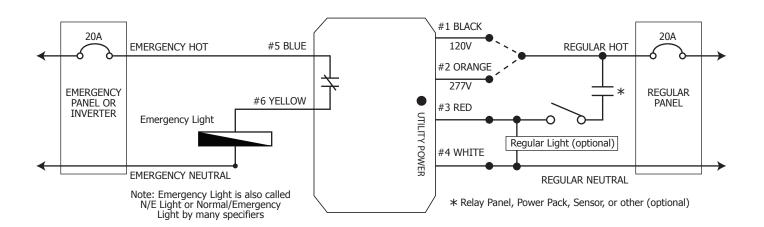


LVS, Inc. 2555 Nicholson Street, San Leandro, CA 94577-4216 Phone: 510-352-9600 1-800-982-4587 Fax: 510-352-6707 www.lvscontrols.com

SINGLE LINE DRAWING



WIRING DIAGRAM



SPECIFICATIONS

E	MODEL NO.	EPC-A-1
L E	SENSING INPUT	120V / 277V
C	LOAD RATING	120V - 277V (20A)
R	BALLAST LOAD RATING	20A (120-277V)
I C A	INCANDESCENT LOAD	1200W (120V) / 1500W (277V)
Ĺ	WARRANTY	5 Year Replacement Warranty

М	MOUNTING	4-11/16" Junction Box w/ blank cover
E	RATING	UL94V-0 Flame Rating
H	SHIPPING WEIGHT	8 oz.
N	TEMPERATURE	32°F - 140°F (0°C - 60°C)
C	COLOR	BLACK
î	SIZE (WITH MOUNTING EARS)	3-3/4" x 1-3/4" x 1-1/2"

ORDERING INFORMATION

EPC-A-1

• For canadian version, see EPC-A-1-cUL

ADDITIONAL RESOURCES

- Installation Sheet
- FAQ Sheet
- Alternative Wiring Sheet
- Terms & Conditions/Warranty Information

LVS, Inc. 2555 Nicholson Street, San Leandro, CA 94577-4216 Phone: 510-352-9600 1-800-982-4587 Fax: 510-352-6707

20160706_E001_Spec www.lvscontrols.com